

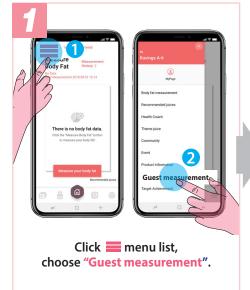
Kuvings HealthFriend IoT juicer

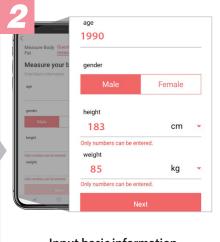
HOW TO USE HealthFriend IoT Juicer & app MOTIV 1



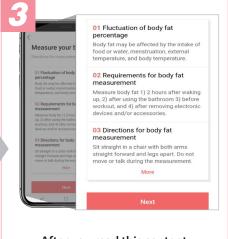


*Children below age 7 and pregnant women are not allowed to use. *Not recommended for people with metal bone implants or pacemaker.





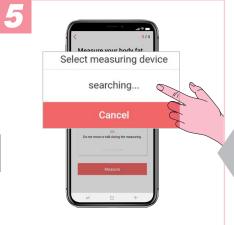
Input basic information (age, gender, height, weight), then go to "Next".



After you read this content, go to "Next".



Firmly hold the upper and lower metal parts of the gauge at the same time.



Select measuring device then the measurement begins.



juicer and check the LED light on, and select "Measure" button on app.



③ select [Printing].



Check the print button and select it.

